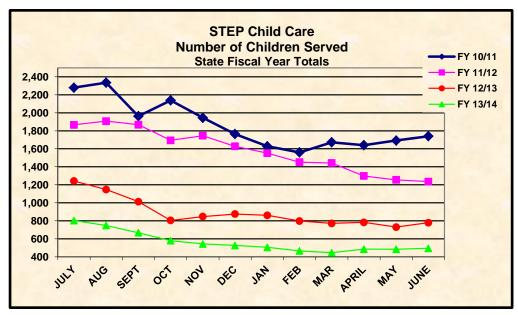
CHILD CARE ASSISTANCE PROGRAM State Fiscal Year Totals

STEP - Number of Children Served

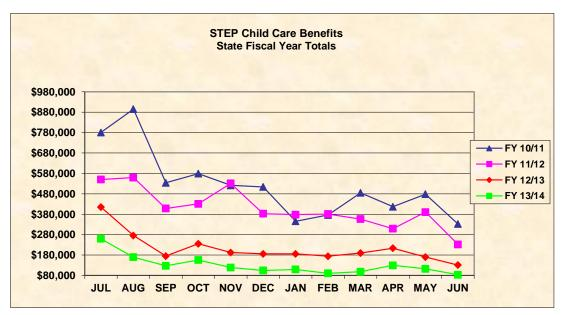
MONTH	FY 07/08	FY 08/09	FY 09/10	FY 10/11	FY 11/12	FY 12/13	FY 13/14
JULY	2,220	1,798	2,029	2,280	1,866	1,242	803
AUG	2,421	1,842	2,049	2,335	1,907	1,147	748
SEPT	2,512	1,680	2,106	1,963	1,868	1,013	667
OCT	2,355	1,517	2,044	2,138	1,694	804	579
NOV	2,300	1,550	2,099	1,945	1,745	847	543
DEC	2,220	1,710	2,170	1,764	1,627	875	526
JAN	2,119	1,678	2,051	1,628	1,552	861	505
FEB	2,022	1,644	2,005	1,560	1,452	797	465
MAR	1,959	1,616	2,019	1,672	1,442	771	446
APRIL	1,871	1,672	2,006	1,641	1,298	782	485
MAY	1,866	1,695	1,984	1,692	1,255	730	484
JUNE	1,755	1,786	2,035	1,740	1,235	779	494
Average	2,135	1,682	2,050	1,863	1,578	887	562
Total	25,620	20,188	24,597	22,358	18,941	10,648	6,745



CHILD CARE ASSISTANCE PROGRAM State Fiscal Year Totals

STEP Child Care - Benefits

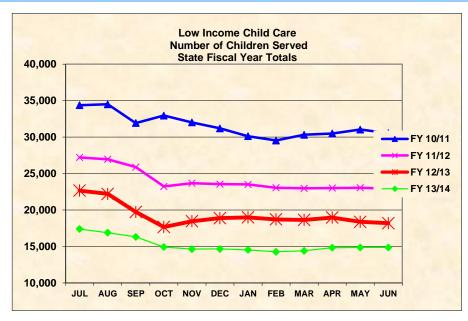
MONTH	FY 07/08	FY 08/09	FY 09/10	FY 10/11	FY 11/12	FY 12/13	FY 13/14
MONTH	F1 U//U0	F1 00/03	F1 05/10	F1 10/11	L1 11/12	F1 12/13	F1 13/14
							_
JUL	\$744,637	\$635,263	\$719,515	\$780,525	\$549 <i>,</i> 970	\$414,943	\$259 <i>,</i> 758
AUG	\$818,719	\$643,515	\$731,112	\$894,775	\$559,447	\$275,778	\$169,706
SEP	\$819,265	\$553,217	\$694,056	\$533,880	\$408,004	\$175,297	\$127,024
ОСТ	\$790,104	\$530,693	\$706,570	\$578,941	\$431,031	\$235,328	\$155,673
NOV	\$748,327	\$517,599	\$705,201	\$521,774	\$531,008	\$192,545	\$119,214
DEC	\$726,112	\$585,350	\$723,016	\$513,797	\$382,626	\$185,953	\$104,730
JAN	\$710,990	\$575,441	\$696,560	\$345,396	\$378,219	\$185,896	\$109,352
FEB	\$656,427	\$545,105	\$683,046	\$376,552	\$380,764	\$174,329	\$90,483
MAR	\$658,515	\$582,846	\$709,705	\$485,059	\$356,362	\$189,847	\$98,314
APR	\$632,234	\$567,278	\$671,869	\$416,812	\$309,125	\$213,289	\$129,947
MAY	\$586,127	\$561,626	\$654,143	\$478,319	\$390,527	\$170,038	\$112,322
JUN	\$552 <i>,</i> 173	\$565,905	\$650,908	\$332,308	\$231,834	\$130,973	\$83,533
Average	\$703,636	\$571,986	\$695,475	\$521,512	\$409,077	\$212,018	\$130,005
Total	\$8,443,629	\$6,863,838	\$8,345,700	\$6,258,139	\$4,908,918	\$2,544,215	\$1,560,056



CHILD CARE ASSISTANCE PROGRAM State Fiscal Year Totals

Low Income - Number of Children Served

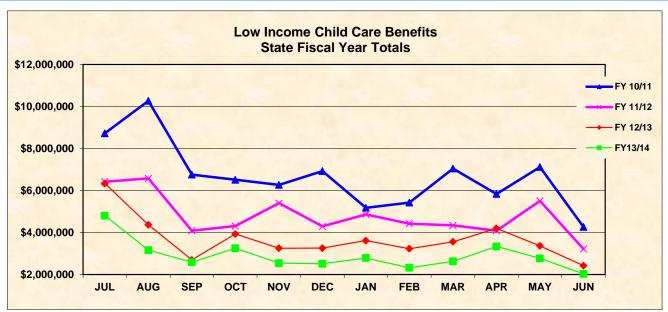
MONTH	FY 07/08	FY 08/09	FY 09/10	FY 10/11	FY 11/12	FY 12/13	FY 13/14
	20 050	38,576	39,289	34,369	27 207	22,658	17 200
JUL	38,059	•	•	•	27,207	•	17,398
AUG	37,889	38,186	38,912	34,493	26,954	22,208	16,888
SEP	38,368	38,044	38,308	31,911	25,875	19,744	16,322
ОСТ	36,916	35,824	36,632	32,948	23,227	17,673	14,926
NOV	37,521	36,871	37,387	32,014	23,677	18,457	14,636
DEC	37,106	37,721	36,797	31,186	23,549	18,883	14,666
JAN	37,399	37,370	35,835	30,112	23,504	18,994	14,537
FEB	36,689	36,906	32,665	29,528	23,055	18,717	14,265
MAR	37,235	37,492	34,140	30,316	22,971	18,637	14,400
APR	37,573	38,488	34,721	30,488	23,008	18,966	14,833
MAY	38,229	38,581	34,518	31,031	23,052	18,371	14,864
JUN	38,338	38,319	34,688	30,538	22,923	18,198	14,869
Average	37,610	37,698	36,158	31,578	24,084	19,292	15,217
Total	451,322	452,378	433,892	378,934	289,002	231,506	182,604



CHILD CARE ASSISTANCE PROGRAM State Fiscal Yearly Totals

Low Income - Benefits

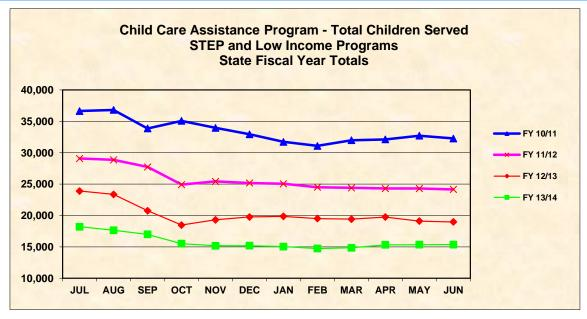
MONTH	FY 07/08	FY 08/09	FY 09/10	FY 10/11	FY 11/12	FY 12/13	FY13/14
JUL	\$9,405,427	\$9,894,918	\$10,110,148	\$8,728,390	\$6,422,357	\$6,338,336	\$4,802,793
AUG	\$9,395,057	\$9,844,376	\$9,953,893	\$10,270,412	\$6,575,746	\$4,366,649	\$3,160,410
SEP	\$9,162,586	\$9,398,143	\$9,433,993	\$6,758,740	\$4,085,522	\$2,693,331	\$2,586,299
ОСТ	\$8,030,639	\$8,120,370	\$8,358,906	\$6,511,270	\$4,306,498	\$3,928,908	\$3,251,701
NOV	\$8,129,347	\$8,209,906	\$8,579,241	\$6,267,327	\$5,398,995	\$3,252,304	\$2,542,591
DEC	\$8,254,346	\$8,634,543	\$8,497,696	\$6,925,367	\$4,290,900	\$3,256,548	\$2,508,629
JAN	\$8,664,387	\$8,610,851	\$8,283,121	\$5,175,868	\$4,865,237	\$3,617,790	\$2,786,018
FEB	\$8,120,156	\$8,231,363	\$7,290,515	\$5,426,447	\$4,424,691	\$3,226,041	\$2,322,305
MAR	\$8,138,116	\$8,325,205	\$7,730,754	\$7,045,174	\$4,337,055	\$3,556,843	\$2,626,842
APR	\$8,365,804	\$8,716,823	\$7,855,617	\$5,835,094	\$4,085,731	\$4,197,519	\$3,337,514
MAY	\$8,313,902	\$8,704,437	\$7,657,937	\$7,119,664	\$5,506,998	\$3,364,083	\$2,764,640
JUN	\$8,559,238	\$8,705,575	\$7,579,601	\$4,268,271	\$3,213,741	\$2,419,196	\$2,028,744
Average	\$8,544,917	\$8,783,042	\$8,444,285	\$6,694,335	\$4,792,789	\$3,684,796	\$2,893,207
Total	\$102,539,005	\$105,396,509	\$101,331,422	\$80,332,024	\$57,513,471	\$44,217,548	\$34,718,486



CHILD CARE ASSISTANCE PROGRAM State Fiscal Yearly Totals

Total (STEP + Low Income) Number of Children

MONTH	FY 07/08	FY 08/09	FY 09/10	FY 10/11	FY 11/12	FY 12/13	FY 13/14
JUL	40,279	40,374	41,318	36,649	29,073	23,900	18,201
AUG	40,310	40,028	40,961	36,828	28,861	23,355	17,636
SEP	40,880	39,724	40,414	33,874	27,743	20,757	16,989
ОСТ	39,271	37,341	38,676	35,086	24,921	18,477	15,505
NOV	39,821	38,421	39,486	33,959	25,422	19,304	15,179
DEC	39,326	39,431	38,967	32,950	25,176	19,758	15,192
JAN	39,518	39,048	37,886	31,740	25,056	19,855	15,042
FEB	38,711	38,550	34,670	31,088	24,507	19,514	14,730
MAR	39,194	39,108	36,159	31,988	24,413	19,408	14,846
APR	39,444	40,160	36,727	32,129	24,306	19,748	15,318
MAY	40,095	40,276	36,502	32,723	24,307	19,101	15,348
JUN	40,093	40,105	36,723	32,278	24,158	18,977	15,363
Average	39,745	39,381	38,207	33,441	25,662	20,180	15,779
Total	476,942	472,566	458,489	401,292	307,943	242,154	189,349



CHILD CARE ASSISTANCE PROGRAM State Fiscal Yearly Totals

Total (STEP + Low Income) Benefits

MONTH	FY 07/08	FY 08/09	FY 09/10	FY 10/11	FY 11/12	FY 12/13	FY 13/14
JUL	\$10,150,064	\$10,530,181	\$10,829,663	\$9,508,915	\$6,972,328	\$6,742,642	\$5,062,551
AUG	\$10,213,776	\$10,487,890	\$10,685,004	\$11,165,187	\$7,135,193	\$4,642,427	\$3,330,116
SEP	\$9,981,850	\$9,951,360	\$10,128,049	\$7,292,620	\$4,493,526	\$2,868,628	\$2,713,322
ОСТ	\$8,820,743	\$8,651,063	\$9,065,476	\$7,090,211	\$4,737,529	\$4,164,236	\$3,407,374
NOV	\$8,877,674	\$8,727,505	\$9,284,442	\$6,789,102	\$5,930,003	\$3,444,849	\$2,661,805
DEC	\$8,980,458	\$9,219,893	\$9,220,712	\$7,439,164	\$4,673,526	\$3,442,501	\$2,613,360
JAN	\$9,375,377	\$9,186,293	\$8,979,681	\$5,521,265	\$5,243,456	\$3,803,686	\$2,895,370
FEB	\$8,776,583	\$8,776,468	\$7,973,561	\$5,803,000	\$4,805,455	\$3,400,370	\$2,412,789
MAR	\$8,796,632	\$8,908,051	\$8,440,459	\$7,530,233	\$4,693,417	\$3,746,690	\$2,725,156
APR	\$8,998,039	\$9,284,100	\$8,527,486	\$6,251,906	\$4,394,856	\$4,410,808	\$3,467,461
MAY	\$8,900,029	\$9,266,063	\$8,312,080	\$7,597,983	\$5,897,525	\$3,534,121	\$2,876,962
JUN	\$9,111,411	\$9,271,479	\$8,230,509	\$4,600,579	\$3,445,576	\$2,550,169	\$2,112,277
Average	\$9,248,553	\$9,355,029	\$9,139,760	\$7,215,847	\$5,201,866	\$3,895,927	\$3,023,212
Total	\$110,982,634	\$112,260,347	\$109,677,122	\$86,590,163	\$62,422,390	\$46,751,126	\$36,278,542

